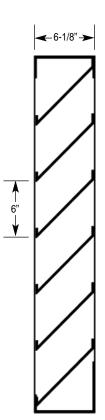


Galvanized Steel Stationary Drainable Blade Louver 6" Deep

Model: FVCB Channel Frame, FWCB Flanged Frame



Section View

Model FVCB

▼ Standard Specifications

Frame: 18 gauge galvanized steel, 6.125" deep

Blades: drainable, 20 gauge galvanized steel, positioned at 45°

angles on approximately 5.875" centers

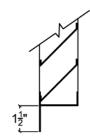
Finish: mill galvanized

Screen: 1/2" x .050" expanded flattened aluminum in removable

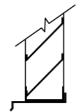
frame. Screen is mounted on inside (rear) as looking from

exterior of building.

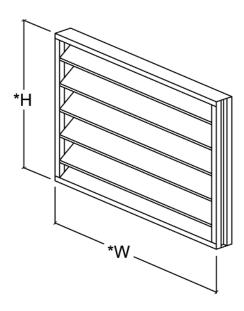
Maximum Panel Size: 96"w x 72"h Larger sizes made in multiple sections **Minimum Panel Size:** 8"w x 12"h

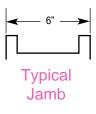


Flanged Frame Optional



Extended Sill Optional





*Width and height dimensions are approximately 1/4" under listed size.